Message Passing Programming

Modes, Tags and Communicators





Overview

- Lecture will cover
 - +explanation of MPI modes (Ssend, Bsend and Send)
 - +meaning and use of message tags
 - +rationale for MPI communicators
- These are all commonly misunderstood
 - +essential for all programmers to understand modes
 - +often useful to use tags
 - +certain cases benefit from exploiting different communicators





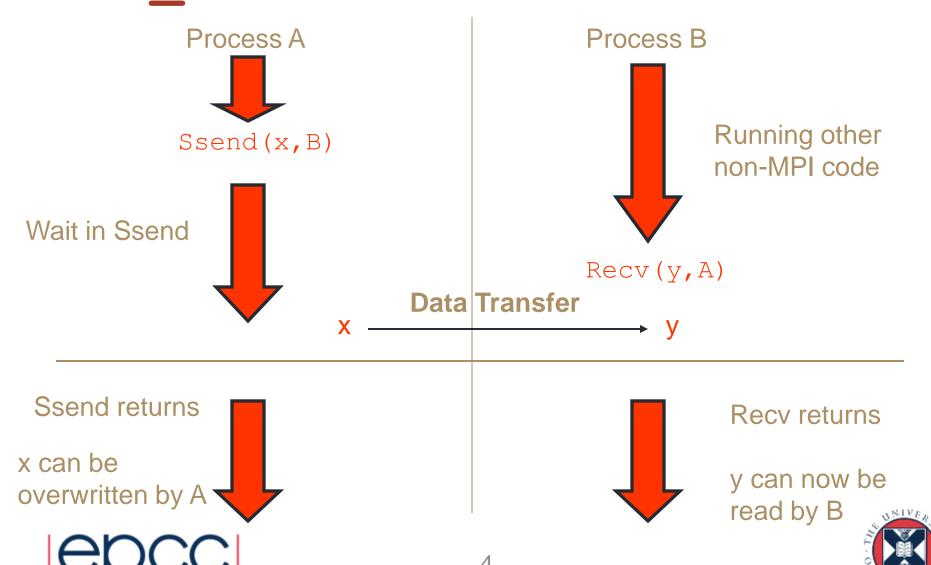
Modes

- MPI_Ssend (Synchronous Send)
 - guaranteed to be synchronous
 - routine will not return until message has been delivered
- MPI Bsend (Buffered Send)
 - guaranteed to be asynchronous
 - routine returns before the message is delivered
 - system copies data into a buffer and sends it later on
- MPI_Send (standard Send)
 - may be implemented as synchronous or asynchronous send
 - this causes a lot of confusion (see later)

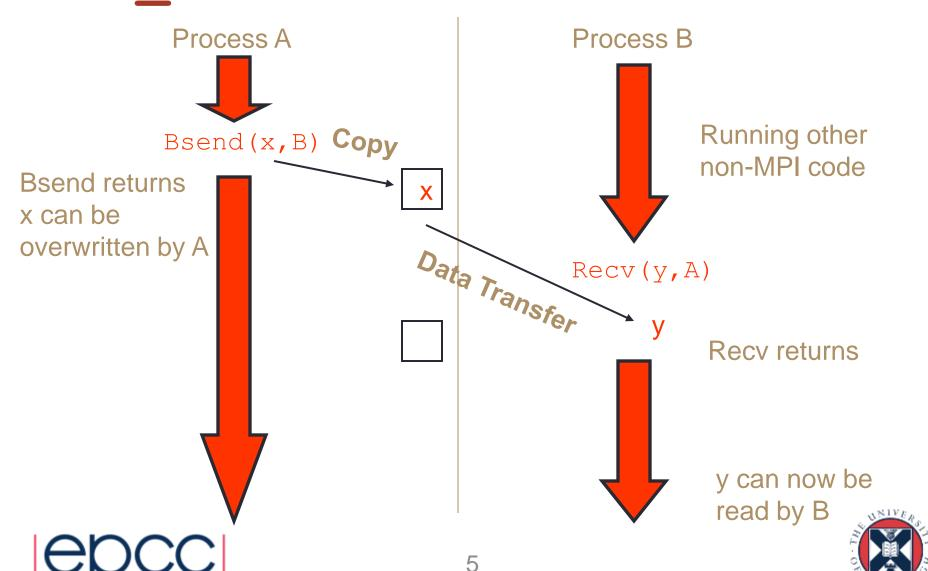




MPI Ssend



MPI Bsend



Notes

- Recv is always synchronous
 - if process B issued Recv before the Bsend from process A, then B would wait in the Recv until Bsend was issued
- Where does the buffer space come from?
 - for Bsend, the user provides a single large block of memory
 - make this available to MPI using MPI_Buffer_attach
- If A issues another Bsend before the Recv
 - system tries to store message in free space in the buffer
 - if there is not enough space then Bsend will FAIL!





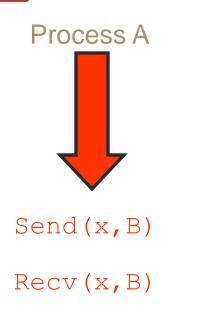
Send


- Problems
 - +Ssend runs the risk of deadlock
 - **+Bsend** less likely to deadlock, and your code may run faster, but
 - the user must supply the buffer space
 - the routine will FAIL if this buffering is exhausted
- MPI Send tries to solve these problems
 - +buffer space is provided by the system
 - +Send will normally be asynchronous (like Bsend)
 - +if buffer is full, **Send** becomes synchronous (like **Ssend**)
- MPI_Send routine is unlikely to fail
 - +but could cause your program to deadlock if buffering runs out





MPI_Send





- This code is NOT guaranteed to work
 - will deadlock if Send is synchronous
 - is guaranteed to deadlock if you used Ssend!





Solutions

- To avoid deadlock
 - +either match sends and receives explicitly
 - +eg for ping-pong
 - process A sends then receives
 - process B receives then sends
- For a more general solution use non-blocking communications (see later)
- For this course you should program with Ssend
 - +more likely to pick up bugs such as deadlock than Send





Checking for Messages

- MPI allows you to check if any messages have arrived
 - + you can "probe" for matching messages
 - + same syntax as receive except no receive buffer specified
- e.g. in C:

- Status is set as if the receive took place
 - + e.g. you can find out the size of the message and allocate space prior to receive
- Be careful with wildcards
 - + you can use, e.g., MPI_ANY_SOURCE in call to probe
 - + but must use **specific** source in receive to guarantee matching same message
 - + e.g. MPI_Recv(buff, count, datatype, status.MPI_SOURCE, ...)



Tags

- Every message can have a tag
 - +this is a non-negative integer value
 - +maximum value can be queried using MPI_TAG_UB attribute
 - →MPI guarantees to support tags of at least 32767
 - →not everyone uses them; many MPI programs set all tags to zero
- Tags can be useful in some situations
 - +can choose to receive messages only of a given tag
- Most commonly used with MPI_ANY_TAG
 - +receives the most recent message regardless of the tag
 - +user then finds out the actual value by looking at the status





Communicators

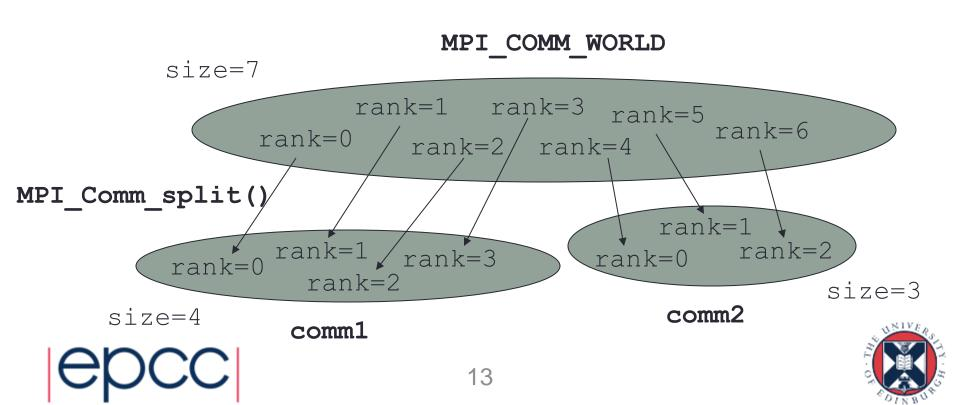
- All MPI communications take place within a communicator
 - +a communicator is fundamentally a group of processes
 - *there is a pre-defined communicator: MPI_COMM_WORLD which contains ALL the processes
 - also MPI_COMM_SELF which contains only one process
- A message can ONLY be received within the same communicator from which it was sent
 - +unlike tags, it is not possible to wildcard on comm





Uses of Communicators (i)

- Can split MPI COMM WORLD into pieces
 - +each process has a new rank within each sub-communicator
 - +guarantees messages from the different pieces do not interact
 - can attempt to do this using tags but there are no guarantees



Uses of Communicators (ii)

- Can make a copy of MPI_COMM_WORLD
 - e.g. call the MPI Comm dup routine
 - containing all the same processes but in a new communicator
- Enables processes to communicate with each other safely within a piece of code
 - guaranteed that messages cannot be received by other code
 - this is essential for people writing parallel libraries (eg a Fast Fourier Transform) to stop library messages becoming mixed up with user messages
 - user cannot intercept the the library messages if the library keeps the identity of the new communicator a secret
 - not safe to simply try and reserve tag values due to wildcarding





Summary (i)

- Question: Why bother with all these send modes?
- Answer
 - +it is a little complicated, but you should make sure you understand
 - +Ssend and Bsend are clear
 - map directly onto synchronous and asynchronous sends
 - +Send can be either synchronous or asynchronous
 - MPI is trying to be helpful here, giving you the benefits of Bsend if there is sufficient system memory available, but not failing completely if buffer space runs out
 - in practice this leads to endless confusion!
- The amount of system buffer space is variable
 - +programs that run on one machine may deadlock on another
 - +you should **NEVER** assume that **Send** is asynchronous!





Summary (ii)

- Question: What are the tags for?
- Answer
 - +if you don't need them don't use them!
 - perfectly acceptable to set all tags to zero
 - +can be useful for debugging
 - e.g. always tag messages with the rank of the sender





Summary (iii)

- Question: Can I just use MPI COMM WORLD?
- Answer
 - +yes: many people never need to create new communicators in their MPI programs
 - +however, it is probably bad practice to specify MPI_COMM_WORLD explicitly in your routines
 - using a variable will allow for greater flexibility later on, e.g.:



